ESPERANCE				
CATEGORY: SWING SET		FALL HEIGHT: N/A SOFTFALL AREA: N/A	NOTES : ALL MEASUREMENTS ARE APPROXIMATE	
EP-01		AGE: 4+ SPACE RQD (INC. SF) : N/A	DUE TO VARYING SIZES OF NATURAL MATERIALS. PLEASE ADVISE OF SPECIFIC REQUIREMENTS TO BE ACCOMMODATED	

THIS MAY RESULT IN VARIATION IN SIZE, TEXTURE, APPEARANCE ETC. NATURAL PLAYGROUNDS WILL NOT BE HELD RESPONSIBLE FOR NATURALLY OCCURRING VARIATIONS IN PRODUCTS.

WRITTEN PERMISSION MUST BE OBTAINED FROM NATURE PLAYGROUNDS PTY LTD TO USE DISTRIBUTE, COPY OR REPLICATE WHOLE OR PART OF THIS PRODUCT

ed by 'KidsafeWA'

8: 50 2

ESPERANCE

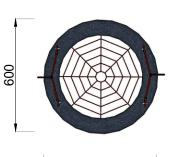
SIDE ELEVATION SCALE 1:20 @ A3



合



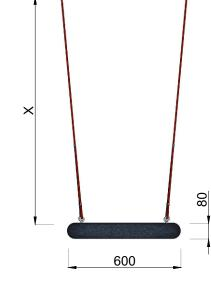
NATURE PLAYGROUNDS USE RECYCLED AND RECLAIMED NATURAL PRODUCTS FOR MOST OF OUR HANDCRAFTED PRODUCTS.



600

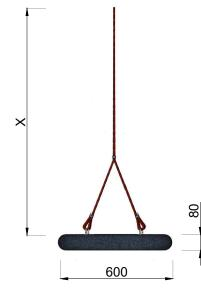
ESPERANCE

TOP VIEW SCALE 1:20 @ A3



ESPERANCE

FRONT ELEVATION SCALE 1:20 @ A3



X = VARIES

08 9374 0573

PO Box 3111 MIDLAND Western Australia 6056 nfo@natureplaygrounds.com.au www.natureplaygrounds.com.au





EP-01

SPECIFICATION SHE